
\_\_\_\_\_\_

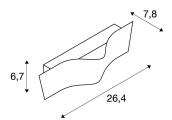


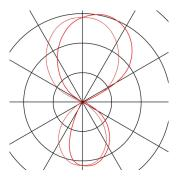


## WAVE WALL 25 wall light

LED, 3000K, brass, 11.4 W

Behind the elegant wave shaped front cover the WAVE WALL 25 recessed wall light has two build in warm white COB LEDs. By this special shape the fitted LEDs creates two opposite light outlets. Manufactured from aluminium, the fitting is ready for direct connection to 230V mains supply, thanks to the incorporated driver. WAVE WALL 25 is available in black, white, brushed aluminium and brass finish. This luminaire contains built-in LED lamps.





## **TECHNICAL DATA**

Item no.:	147823
Lamps included	0
Primary nominal voltage	220-240V ~50/60Hz mA/V
Secondary power / secondary voltage	500 mA/V
Width	26.4 cm
Height	6.7 cm
Depth	7.8 cm
Net weight	0.575 kg
Gross weight	0.744 kg
IP Code	IP 20
Safety class	I
Assembly	Surface
Assembly details	Wall
Wattage	11.5 W
Lumen	700 lm
Colour temperature	3000 Kelvin
Color	gold
CRI	>80
Binning	6
LXXBXX data	70/50
Service life	40000 h
BIG WHITE Page	171

							4				4			4		ч		ч	ч	ч	ч	ч	J	4	4	4	4								
	4	- 4		ı	a,	J,	J.	J	4	a	J	J	J	J	ä	ä	ä	ä	J.																
١.	ı .	LL	1	1	ı	ı	J	J.	4	4	J	J	J	J	J	J	J		1			ı		1		1	ı	1	ı	J.	a,	١,	L	1	1
					ı			á		ä		J	ä	J	ä	ä	J	J	J.	J	J.	1	J.	. د	1	J	J.	ă,							



Notes			